
Free instructions for using the American Country 16 panel!



DESIGNED BY MASAKO WAKAYAMA

75 x 110cm (29.5 x 43.3inches)

The print comes with free instructions for making the following:

- A Pouch
- B Tapestry
- C Bag

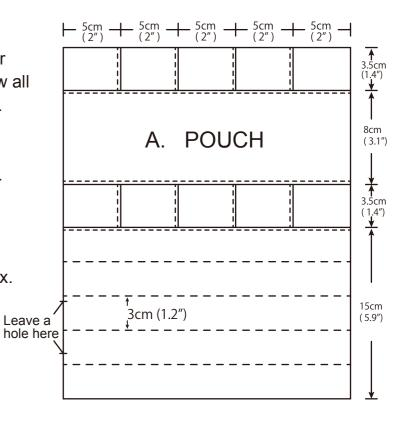






A. Pouch

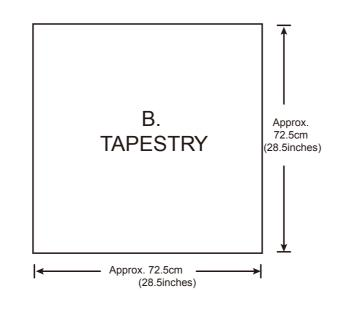
- 1. Make the fabric for the pouch.
- 2. Place the fabric and backing fabric together on the right side, then the batting quilt. Sew all sides leaving a hole to pull out the tapestry. Cut the batting quilt just by the sewing line. Pull the tape assembly out from the hole, right side out. Blind stitch the hole together.
- 3. Quilt the pouch around the house designs.
- 4. Fold the fabric in two, right side in. Overcast the sides together.
- 5. Sew a zip fastener and slip in a retainer box.





B. Tapestry

- 1. Leave seam allowance of 0.7cm (0.3inches) around the pattern (72.5 x 72.5cm)/ (28.5 x 28.5inches) and cut off the rest.
- 2. Place the fabric, quilt batting and backing fabric in this order. Baste the three layers then guilt the entire fabric.
- 3. Pipe all sides.



C. Bag

- 1. Make the fabric for the bag body.
- 2. Place the fabric and backing fabric together on the right side, then the batting quilt. Sew all sides leavin a hole to pull out the bag assembly. Cut the batting quilt just by the sewing line. Pull the bag assembly out from the hole to the right side. Blind stitch the hole together.
- 3. Quilt the bag body along the dotted line as specified in the diagram.
- 4. Make the bottom piece like the fabric you just made. Quilt as the diagram.
- 5. Make the handles.
- 6. Fold the bag body in half, right side in. Overcast the fabric forming a tube.
- 7. Overcast the fabric and bottom piece, right side in.
- 8. Sew the handles to the bag body.

<Bottom piece> <Length> (11.8inches) Seam allowance 0.7cm (0.3inches) (0.8inches) 11cm (4.3inches <Bag body> 72cm (28.3inches) (1 2inches C. BAG (side) <Handles> nterlining; width 2cm (0.8inches) x 36cm (14.2inches)

Wrap the interlining with fabric cut at

7cm (2.8inches) x 38cm (15inches)Machine sew the edges

CRIB QUILT

Nakamaruko 577, Nakahara-ku, Kawasaki City, Kanagawa Prefecture, 211-0012 TEL:+81(0)44-434-4175 FAX: +81(0)44-434-4185 email: shopping@crib.co.jp website: www.crib.co.jp

COPYRIGHT 2016 CRIB QUILT The unauthorized reproduction and copying of the photos, texts and diagrams are strictly prohibited.